


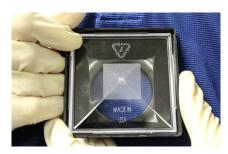
Sensible Products for a Non-Sensible World

Constructing SenSci Volcano

To construct a SenSci Volcano, remove a clear bottom from the box and identify the side with the textured square. Snap the side with the textured square into the black top. Make sure the textured square in the center of the clear bottom is inside the monitor once the bottom is snapped in (should be able to read "Made In USA" and recycling logo if looking at the bottom of the monitor once put together).



Place Textured Square Inside the Volcano



"Made In USA" should be legible



Place Volcano flat on ground

SenSci Activ Directions for Use

Read and follow all label directions for this product. **DO NOT REMOVE CONTENTS OF PACKET!**SenSci Activ Bed Bug Lure is an attractant designed to increase the probability that a bed bug monitor detects the presence of bed bugs. The mild odor from this product will dissipate shortly after opening the packet.

DIRECTIONS:

- 1. Wearing gloves, slowly tear open along "tear line". DO NOT remove the towelette from the packet.
- 2. Place the open packet in a monitor labeled for bed bugs, like the SenSci Volcano Bed Bug Detector.
- 3. Place monitor and packet on a flat surface where bed bugs are suspected to hide or travel.
- 4. Common areas to include: On the floor next to legs of bed, behind headboards and other associated sleeping areas. Bed bug may take 24 hours or more to respond to the lure. Inspect the monitor(s) periodically.



Tear Slowly Along "Tear Line"



Do Not Cut With Scissors



Do Not Remove Towelette



Constructing SenSci ActivVolcano

Open a SenSci Activ packet by following the directions on the Activ packaging. Center an open packet on the clear bottom of a SenSci Volcano (place packet on the side with the textured square). With the Activ packet in place, snap the bottom of the Volcano into the black top of the Volcano (being sure the textured square and packet are on the inside of the monitor). Make sure the Activ package is not pinched between the bottom and top of the Volcano.



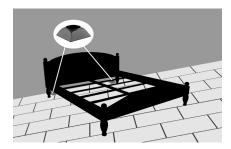
Activ Usage

Preliminary research suggests that SenSci Activ packets be replaced every 2-3 months for optimal results. In addition, one Activ package should detect bed bugs within 3-5 feet from where it is placed.

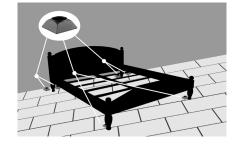
Volcano or ActivVolcano Placement

Bed bugs are known to travel along seams and edges. Bed bugs will follow baseboards in a room until they gain access to their host on a bed or couch. Therefore, to increase the chance of detecting bed bugs with a monitor, place monitors in areas of suspected travel such as corners of the room or along baseboards near sleeping areas. Monitors should also be placed next to legs of the bed or couch to increase your odds of detecting bed bugs.

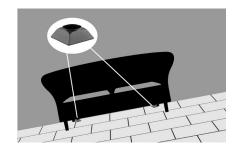
Place SenSci Volcano or ActivVolcano flat on any surface bed bugs are known or suspected to travel or hide. Possible locations include but are not limited to along the baseboard and next to bed and couch legs. Inspect the monitor periodically for the presence of bed bugs. If bed bugs are found, dispose of bugs by flushing down the toilet or disposing of them in a sealed bag in an outdoor trash can.



Proactive Bed Bug Monitoring – Beds Place one SenSci Volcano or ActivVolcano next to each leg at the head of the bed (typical bed has 2 head legs).



Reactive Bed Bug Monitoring during or after an active Infestation – Beds Place a SenSci Volcano or ActivVolcano next to each leg of the bed as well as on the floor against the baseboard on each side of the bed.



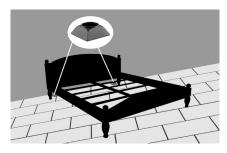
Couches/Upholstered Furniture
Place one SenSci Volcano or ActivVolcano
next to each leg on the back corners of
the couch.

Proactive Bed Bug Monitoring -



Reactive Bed Bug Monitoring during or after an active infestation –
Couches/Upholstered Furniture

Place a SenSci Volcano or ActivVolcano next to every couch leg as well as on the floor against the baseboard on each side of the back of the couch.



Commerical Settings – Hotels

To proactively monitor for bed bugs place one SenSci Volcano or ActivVolcano on the floor against the baseboard to each side of the bed.



Commerical Settings – Offices

To proactively monitor for bed bugs place one SenSci Volcano or ActivVolcano in every office cubicle on the floor against a cubicle wall. Monitors should also be placed within 3-5 feet of any area where personal belongings are stored as they are common routes of entry for bed bugs to office spaces.